CROECONOMIC FOCUS

If only LatAm's fiscal policy could mimic its prudent monetary policy

While monetary policy in LatAm has been nothing short of prudent, both on the way up and down, LatAm's post-Covid and post-elections fiscal consolidation has not, or not yet, gone sufficiently far enough. The situation appears most pressing and politically challenging in Brazil and Mexico as highlighted below.

In Brazil, President Lula's early overhaul of the country's fiscal framework has allowed fiscal spending to grow in real terms after a far more stringent stance under Bolsonaro. But it was the change in the fiscal targets earlier this year alongside very robust growth in spending (above the allowed ceiling) that has made markets uneasy about where things are heading – the country needs a bulky primary surplus in order to stabilise its already high debt ratio. Thanks to Haddad's relentless efforts the 2024 (official) primary deficit target looks within reach (0.00%+/-0.25) with far more challenges ahead. Moody's generous credit rating revision – to only one notch below IG and a positive outlook – will boost the FinMin's political capital and likely make him even more determined to anchor Brazil's fiscal expectations with Lula's goodwill in place for longer.

In Mexico, AMLO's* fiscally austere stance survived the Covid years but not the elections, with the overall budget deficit expected to widen from slightly over 4% of GDP in 2023 to around 6%. AMLO's Hacienda* guided for a huge 3pp deficit reduction earlier this year which sounds highly unlikely in light of slowing growth and the new President's ambitious social agenda and policy priorities. Still, we think Sheinbaum's 2025 budget, out on 15 November, is likely to propose fiscal consolidation of at least 2pp leaving the rest for 2026. That would ease the markets' concerns about the extended fiscal starting point with investors' patience having already been heavily tested by the recent passage of the Judiciary reform.

AUTHORS

ALESSIA BERARDI

HEAD OF EMERGING MACRO AND STRATEGY RESEARCH – AMUNDI INVESTMENT INSTITUTE

> PATRYK DROZDZIK

EMERGING MACRO AND STRATEGY RESEARCH – AMUNDI INVESTMENT INSTITUTE

"In LatAm, fiscal consolidation efforts post-Covid and post-elections still have a long way to go."

*AMLO refers to Andres Manuel Lopez Obrador, Mexico's president from 2018 to 2024 and Hacienda refers to the Mexico's fiscal authority.

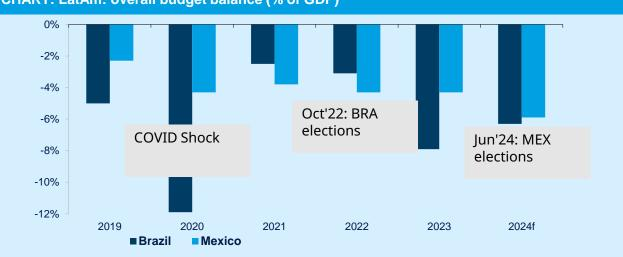


CHART: LatAm: overall budget balance (% of GDP)

Source: Amundi Investment Institute, IMF. Data as of September 2024.

CHINA

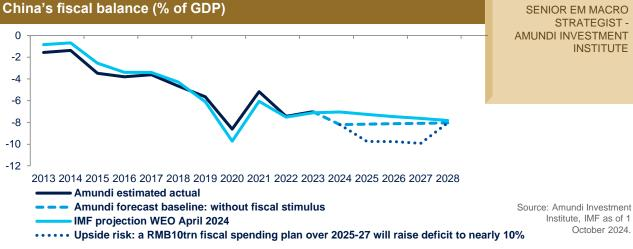
AUTHORS



CLAIRE HUANG

STRATEGIST -

INSTITUTE

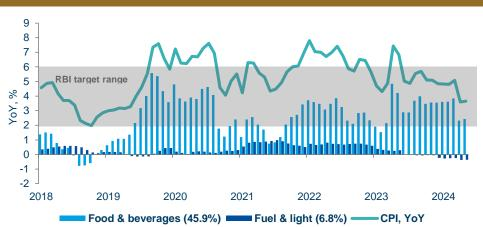


China's policy shifts have sparked market optimism, prompting us to become cautiously optimistic on Chinese assets. The monetary easing and housing policy adjustments signal a renewed effort to support the economy, but seem unlikely to single-handedly reverse the slowdown. While these moves should help stabilise market sentiment in the short term, the real test will come from whether fiscal measures follow. Details of fiscal spending are still missing, but consumer-oriented spending has to reach at least RMB 1tn (0.8% of GDP) to be effective in stimulating consumption and addressing deflationary pressures. Multichild family subsidies and increased social security for low-income households are key areas to watch.

INDIA

Mild economic softening to support rate cuts

RBI close to pivot. Inflation YoY and contributions



AUTHORS

Institute, IMF as of 1

October 2024.

ALESSIA BERARDI

HEAD OF EMERGING MACRO STRATEGY -AMUNDI INVESTMENT INSTITUTE

Source: Amundi Investment Institute, CEIC. Data is as of 1 September 2024.In the chart legend, numbers between brackets are each component's weight in the CPI basket.

Indicators such as electricity generation, cement, and steel production show a mild economic softening over the summer. This trend aligns with GDP figures falling below 8% YoY, yet still robust compared to global growth at 6.8% YoY for CY24. Despite weak July and August data, inflation is expected to rise to around 5% YoY, returning to the upper bound of RBI target range from September and stay there for the rest of the year. Without reading too much into the latest inflation figures, we continue to expect RBI starting its easing in the current quarter, with 25bps of cut. At the same time, we reiterate the view that RBI has a limited room for easing if it wants to adhere to its neutral real rate, assessed in the range of 1.5%-2%.

MACROECONOMIC SNAPSHOT

The Fed shifted its focus from inflation to growth in an attempt to avoid a significant deterioration in employment. The US economy seems poised for a soft landing, with deceleration being driven by consumption and an easing labour market. Gains in productivity and softer demand should allow inflation to ease further – even for the sticky service component – and reach its target by mid-2025.



While we still expect Eurozone growth to gradually firm towards potential, activity indicators seem to be faltering, highlighting downside risks for the domestic demand outlook. Disinflation continues with some downside surprises. Growth and inflation patterns remain mixed across member countries, as do vulnerabilities to external factors.



The UK economy surprised on the upside in H1. Recent data revisions also pointed to past growth being somewhat firmer than previously assumed. We still expect some growth moderation in H2, associated with further disinflation, allowing a gradual easing of monetary policy.



Wages and inflation in Japan surprised on the upside, prompting us to revise up inflation forecasts. Core CPI gauge is now likely to settle at around 2% instead of moderating further, enabling the BoJ to hike more. Political uncertainties are expected to drop after the 27 October general elections, alleviating BoJ concerns about hiking in tight market conditions.

While September inflation data in Turkey declined from 52.0% YoY to 49.4%YoY, the drop was smaller than expected due to monthly growth remaining strong, at 3.0% MoM. The disinflationary path expected in Q4, as well as a prudent increase in the minimum wage for 2025, should drive a possible pivot by the CBT. The latest inflation data remains consistent with a first cut by December.

A few hours before the Fed delivered its first rate cut, Bank Indonesia (BI) started its easing cycle with a 25bp cut. A well-anchored inflation path – within the target range since June 2023 – and decent growth dynamics, allow the BI to proceed with its gradual easing cycle, taking rates in the 4.0-4.5% range from 6.0% currently.

Brazil's robust economy YTD has caught the attention of Moody's, who revised its rating one notch higher to be only one notch below IG. Inflation has been well-behaved, but the ongoing drought will add inflationary pressures over the coming months. BCB – which hiked hours after the Fed's 50bp cut – is likely to accelerate the tightening pace, also by 50bp at its next meeting. The budget review was a slight disappointment in terms of budget freeze announcements, but the 2024 target remained unchanged.

Mexico's economy did better in Q3, but this is likely to be a temporary bounce rather than the end of a soft patch that has lasted three quarters. In light of the soft growth outlook, the unwinding of the volatile components price spike and the Fed's easing, Banxico delivered a slightly more dovish than expected 25bp cut in late September. We see the CB cutting in clips of 25bp per meeting, at least in the near future, while policy continuity and more constitutional reforms by Claudia Sheinbaum will be in line with her inaugural speech.



CENTRAL BANKS WATCH

Fed pivot paves the way for more easing across DM, while many EM CB remain in easing mode

Developed markets


Emerging markets

The **Fed** delivered a 50bp rate cut at its September meeting, bringing the Fed Funds rate to 4.75%-5.00%. Such a large cut underscores the Fed's willingness to pivot after the recent labour market softening and diminishing upside risks to inflation. We expect further 50bp cuts by year-end.

The **ECB** cut rates in September as well and – even if stickiness concerns remain – the case for further cuts has strengthened, given the recent moderation in wage growth and rising signs of slowing growth momentum. We expect further 50bp cuts by year-end.

The **BoE** started cutting rates in August and – after keeping them on hold in September – is expected to keep reducing policy tightness with two further cuts before the year-end.

In contrast, the **BoJ** signalled it will resume hikes when uncertainties drop. We expect one 25bp hike by the year-end and another in May 2025. The Fed's dovish pivot has not generated a wave of more dovish expectations across EM CB. The latter's action has continued in a business-asusual way, with some further easing in the Czech Republic, Peru, Hungary, South Africa, Chile and Mexico, while Brazil and Russia hiked their policy rates as expected. The only surprises came from Asia: first, Bank Indonesia surprised by cutting rates a few hours before the Fed. However, easing was expected in alignment with the Fed's pivot. Second, the PBoC cut policy rates more than expected by 20bp and surprisingly – cut RRR by 50bp at the same time. It also launched two liquidity programmes to support the capital market, leading to big rallies in equities. Switching to LatAm, for the second consecutive month fiscal noise got in the way of monetary policy: we adjusted our expectation for Colombia MP policy rates up by 50bp by yearend, frontloading a smaller cut.



KEY DATES ECB Governing Council meeting

7 November US Federal Open Market Committee (FOMC) meeting 7 November BOE Monetary Policy Committee meeting

4

GEOPOLITICS

Growing risks require investors to adapt

Since Russia's invasion of Ukraine and the Hamas attack, we have seen worsening bilateral relations. More countries are contributing to higher geopolitical risk, which is evidenced by our Geopolitical Sentiment Tracker. It is likely that the level of geopolitical risk will grow further this decade. First, there is the evolution of Russia's war goals: it is increasingly likely that Russia's ambitions are morphing from territorial expansion towards eroding the Western-led global order. In that regard, the growing Russia, Iran and North Korea ties are a game changer. For example, Russia's protection of North Korea at the UN Security Council, and its new military cooperation with North Korea, are allowing the latter to expand its nuclear capabilities without the ability of other countries to contain it. This is a tangible example of the growing risk caused by declining multilateralism and the messier world we are moving to. Protectionism, export controls, sanctions and tariffs will increase and cause more economic friction. The United States-China relationship will deteriorate further, no matter who sits in the White House; while Japan's new leader is seeking to create an Asian NATO, likely stoking tensions in the South China Sea. The situation in the Middle East carries a significant risk of further escalation. This overall dynamic will not change under Harris or Trump. As risks rise, investors and companies need solid frameworks to monitor risks, adjust and ensure they are positioned to benefit from the changes underway.

POLICY

Many challenges for the new EU commission

The NGEU payments must be finalised by end-2026. However, loan repayment will not begin until 2028 and will run until 2058. Assuming that all the envelopes have been mobilised by end-2026, the EU budget will repay the NGEU subsidies (\in 421bn) to the Member States (MS), as well as the corresponding interest. Meanwhile, the NGEU loans (\in 386bn) -- computed as off budget -- will be transferred to the MS that have used them, and the interest on these loans will have to be repaid directly by these MS.

Reflection on the EU's finances post-2027 is ongoing. A number of key issues are on the table for the new Commission: repayment of the principal and interest on the debt for NGEU subsidies, additional funding requirements (for defence and security), and the introduction of new sources of revenue for the EU budget.

The question of financing the debt burden is a very sensitive one. The debt burden will depend on the future path of interest rates paid by the EU. The total bill could amount to over \in 220bn (0.6% of the EU's estimated GDP for 2021-58). From 2028 (the new budget cycle) the EU budget will also have to include provisions for repaying the EU's debt, in addition to interest charges.

Additional revenues will be needed. Otherwise, countries will either have to cut other expenditure or increase their national contributions. It remains to be seen whether the MS will be able to agree on new borrowing to finance the interest on the debt.

AUTHORS

ANNA ROSENBERG HEAD OF

GEOPOLITICS -AMUNDI INVESTMENT INSTITUTE

Companies and investors have to become increasingly astute in monitoring and adjusting to geopolitical risk

AUTHORS

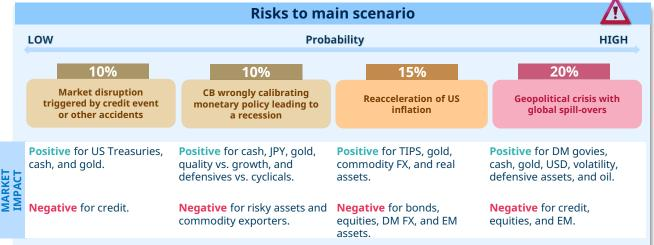
DIDIER BOROWSKI

HEAD OF MACRO POLICY RESEARCH -AMUNDI INVESTMENT INSTITUTE

Financing the NGEU debt burden will be a test of cohesion for Europeans.

Main and alternative scenarios

		Probability 70%				
		MAIN SCENARIO	Probability 20%			
		Resilient multi-speed growth	DOWNSIDE SCENARIO	Probability 10%		
5	GEOPOLITICS	 Ukraine/Russia: ongoing fighting; no ceasefire, but donor fatigue. Israel: higher risk of escalation, but military conflict to stay local. China-US: a controlled downward trajectory. More protectionism, friend- shoring. 	 Renewed stagflationary pressure Widening conflict in the Middle East. Ukraine-Russia conflict prolonged. More protectionism and increased retaliation to protectionist measures. 	 UPSIDE SCENARIO More disinflation with productivity gains De-escalation/ceasefire in Ukraine. Permanent ceasefire between Israel and neighbours. Lower energy/food prices. 		
	INFLATION & POLICY MIX	 Disinflation trend strengthening, including core inflation: services still sticky. Fed, ECB, and BoE to cut another 50bp by end-2024. Most EM CB at peak rates. Different fiscal policies: restrictive stance in the EU; still supportive in the United States; moderate targeted measures in China. 	 Sticky or resurging inflation leads to tighter financial conditions. Financial stress. CB deliver less easing than expected. Inflation reappears because of oil prices and supply-chain disruptions. 	 Faster disinflation. More rate cuts than in the central scenario. 		
Z	GROWTH РАТН	 Resilient multi-speed growth: slow recovery in Europe, mild US deceleration; China: more decisive stimulus to contain downside. Growth gap still favours EM. 	 Recession risks resurface; US unemployment above 5%. 	 Growth returning to potential earlier. US potential growth revised up. 		
•	CLIMATE CHANGE	 Climate change hampers growth and exacerbates stagflationary trends. 	 Further policy delays imply more adverse climate events. 	 More decisive policy measures to address transition to Net Zero. 		

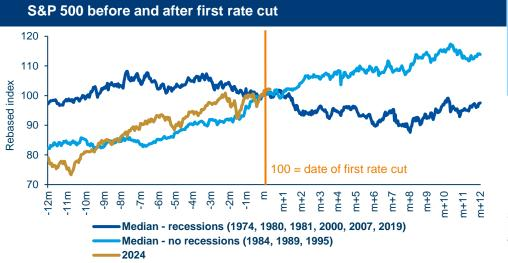


Source: Amundi Investment Institute as of 2 October 2024. DM: developed markets. EM: emerging markets. CB: central banks. USD: US dollar. TIPS: Treasury inflation-protected securities. FX: foreign exchange markets..

6

EQUITIES IN CHARTS

DM: The Fed's first cut, a binary outcome for equities



Source: Amundi Investment Institute, LSEG Datastream. Data is as of 27 September 2024.

AUTHORS

ALESSIA

After the first Fed cut, the behaviour of the S&P 500 index generally depends on whether the landing is recessionary (negative) or non-recessionary (positive). In general, it also takes a few months for the S&P 500 to choose sides. Will this happen around the time of the US election?

EM: Second positive reporting season in a row confirms earnings recovery



China's recent policy shifts have sparked market optimism and a rally in Chinese assets. The monetary easing and housing policy adjustments signal a renewed effort by China's leadership to support the economy. However, we prefer to keep a neutral approach, waiting for more details on fiscal spending to be unveiled.

AUTHORS

ERIC MIJOT

HEAD OF GLOBAL EQUITY STRATEGY -AMUNDI INVESTMENT INSTITUTE

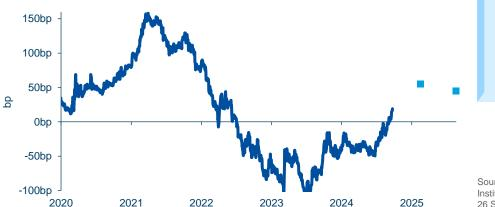
> GUY STEAR HEAD OF DM

STRATEGY - AMUNDI INVESTMENT INSTITUTE

BONDS IN CHARTS

Fed rate cuts favour a steepening of the US curve

US 2/10-year spread

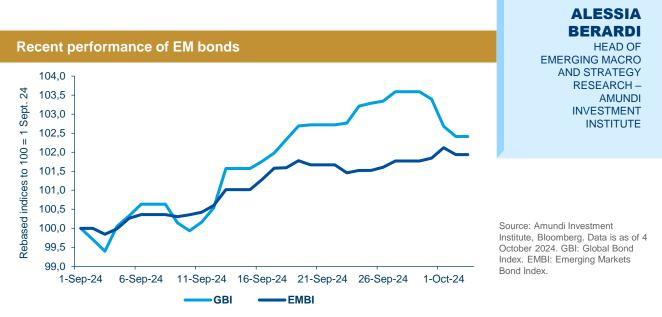


Source: Amundi Investment Institute, Bloomberg. Data is as of 26 September 2024.

AUTHORS

The US yield curve stayed consistently inverted for the first half of 2024, as stronger-than-expected payrolls figures pushed out rate cut expectations. That situation changed in the summer and, as a result,, the curve has started to normalise and is now positive (just) between 2-year and 10-year. We think this trend will continue at a fast pace over the next six months, as our forecasts (blue squares) show.

EM hard-currency bonds to remain resilient



Recently, EM local-currency bonds have suffered from dollar appreciation following the conflict escalation in the Middle East. Meanwhile, EM hard-currency bonds show a much sounder performance and their volatility is the lowest among GEM asset classes.

AUTHORS

VALENTINE AINOUZ

HEAD OF GLOBAL FIXED INCOME STRATEGY - AMUNDI INVESTMENT INSTITUTE

GUY STEAR

HEAD OF DM STRATEGY - AMUNDI INVESTMENT INSTITUTE

CROSS ASSET INVESTMENT STRATEGY

Amundi Investment Institute

AMUNDI INVESTMENT INSTITUTE MODELS

EMFX process: macroeconomic variables

When assessing the preference for a currency, key macroeconomic variables play a crucial role, as they can provide insight into the currency's health and help seize potential appreciation/depreciation. These are some of the most relevant macroeconomic tools in our EMFX process:

1. Macro momentum includes a broad-based set of indicators to assess the short-term forward momentum building in an economy. It includes:

- Growth momentum, based on GDP expectations and domestic/external demand momentum. Strong growth momentum points to a healthy economy, supporting the currency. Conversely, declining growth momentum can lead to depreciation. Liquidity conditions are indicative of policy expansion or tightening, ultimately contributing to growth momentum.
- Stability momentum refers to policy stability sheltering the currency in times of high volatility. It refers to fiscal balance momentum (how healthy is the balance of the budget) and inflation momentum (are inflation targets being effectively pursued).

2. External vulnerability index, built on four pillars: balance of payments, external debt position, reserve adequacy and domestic conditions (CB mandates). A low value reflects a positive currency performance thanks to higher/stable inflows compared to high external vulnerability positions.

3. Real policy rate is the nominal interest rate adjusted for inflation. It is crucial for assessing a currency's value and appeal. Higher levels offer better returns on investments denominated in that currency, attracting foreign capital and boosting the currency. Conversely, a negative real policy rate may prompt capital flight and a depreciation of the currency.

Macro momentum, the external vulnerability index and real policy rates contribute to identifying opportunities in the EM FX space.

AUTHORS

DEBORA DELBÒ

SENIOR EM MACRO STRATEGIST -AMUNDI INVESTMENT INSTITUTE

October macroeconomic variables outcome:

Country	Macro	External	Real policy
	momentum	vulnerability	rates
Brazil			
Chile			
Colombia			
Mexico			
Peru			
India			
Indonesia			
South Korea			
Malaysia			
Philippines			
Taiwan			
Thailand			
China			
Czech Republic			
Hungary			
Poland			
Romania			
Israel			
South Africa			
Turkey			

- If any outcome falls into the green area, this is a supportive signal for the currency.
- On the other hand, if any outcome is in the red area, this is a signal of non-support for the currency.
- Otherwise, the overall call is for a **neutral position (blue in the table above).**

Source: Amundi Investment Institute, Bloomberg, CEIC. Data is as of 4 October 2024.

CROSS ASSET INVESTMENT STRATEGY

Amundi Investment Institute

۵

COMMODITIES

Gold

We see gold range-trading in the short-term, as long positioning has become consensual and reflation forces shake up rate expectations. Risk remains on the upside though, given the alignment of medium-term catalysts. We maintain our current target at \$2,700/oz.

Oil

Monetary easing and stimulus in China are good news but no game changers for oil. Risk of outage due to Israel-Iran retaliations deserves a premium lower than a 'broad-Middle East contagion' premium. We maintain our ST Brent target at \$80/b and our MT target in the \$75-80/b range.

Industrial Metals

Stimulus in China, and to some extent DM monetary easing, lifted a key cap for metals. Some digestion is needed as investors seek stimulus confirmation and a reality check. Yet, we remain of the view that building a core allocation to key metals provides an attractive MT risk/reward.

AUTHORS

JEAN-BAPTISTE BERTHON

SENIOR PORTFOLIO **INSIGHTS STRATEGIST –** AMUNDI INVESTMENT INSTITUTE

Gold and metals still offer attractive medium-term risk/reward potential.

AUTHORS

FEDERICO CESARINI

HEAD OF DM FX -

INSTITUTE

CURRENCIES

Euro

Weak domestic growth and softer headline inflation figures are short-term headwinds for the EUR, given the potential for policy divergence between the Fed and the ECB. However, as interest rates settle at higher levels than pre-pandemic and as China attempts to boost economic confidence, we expect a strong EUR through 2025.

Dollar

Dovish Fed pricing relative to most central banks has weighed on the USD since Q2. In our view, this is the first step towards a structural depreciation, but the road remains bumpy. Should the market reassess the Fed, the USD may appreciate over the short term, opening up better levels to exploit the trend.

Sterling

The BoE held steady in September, while issuing hawkish signals compared to the FOMC, driving the GBP to YTD highs. Although a substantial divergence from peers seems unlikely, we believe that further cuts may not weaken the GBP, which we expect to outperform in a weaker USD environment.

Yen

10

The win by Ishiba in the LDP presidential election revived appetite for the JPY, given the new leader's support for monetary policy normalisation. If this aligns with our lower USD/JPY forecasts, we believe more is needed for substantial cross-JPY adjustments (i.e., a US recession or tighter BoJ policy).

Marketing material for professional investors only



Firmer Fed pricing from here poses a shortterm risk but does not alter the trend.

CROSS ASSET INVESTMENT STRATEGY

AII* CONTRIBUTORS

SERGIO BERTONCINI SENIOR FIXED INCOME STRATEGIST

POL CARULLA INVESTMENT INSIGHTS AND CLIENT DIVISION SPECIALIST

UJJWAL DHINGRA INVESTMENT INSIGHTS AND CLIENT DIVISION SPECIALIST

SILVIA DI SILVIO CROSS ASSET MACRO STRATEGIST

PATRYK DROZDIK SENIOR EM MACRO STRATEGIST

DELPHINE GEORGES SENIOR FIXED INCOME STRATEGIST

KARINE HERVÉ SENIOR EM MACRO STRATEGIST

GUY STEAR HEAD OF DEVELOPED MARKETS STRATEGY

SOSI VARTANESYAN SENIOR SOVEREIGN ANALYST CHIEF EDITORS

MONICA DEFEND HEAD OF AMUNDI INVESTMENT INSTITUTE

VINCENT MORTIER GROUP CIO

EDITORS

CLAUDIA BERTINO HEAD OF AMUNDI INVESTMENT INSIGHTS AND PUBLISHING, AII*

LAURA FIOROT HEAD OF INVESTMENT INSIGHTS & CLIENT DIVISION, AII*

DEPUTY EDITOR

FRANCESCA PANELLI INVESTMENT INSIGHTS & CLIENT DIVISION SPECIALIST

DESIGN EDITOR

CHIARA BENETTI DIGITAL ART DIRECTOR AND STRATEGY DESIGNER, AII *

* Amundi Investment Institute

IMPORTANT INFORMATION

This document is solely for informational purposes.

This document does not constitute an offer to sell, a solicitation of an offer to buy, or a recommendation of any security or any other product or service. Any securities, products, or services referenced may not be registered for sale with the relevant authority in your jurisdiction and may not be regulated or supervised by any governmental or similar authority in your jurisdiction.

Any information contained in this document may only be used for your internal use, may not be reproduced or redisseminated in any form and may not be used as a basis for or a component of any financial instruments or products or indices.

Furthermore, nothing in this document is intended to provide tax, legal, or investment advice.

Unless otherwise stated, all information contained in this document is from Amundi Asset Management SAS and is as of 4 October 2024. Diversification does not guarantee a profit or protect against a loss. This document is provided on an "as is" basis and the user of this information assumes the entire risk of any use made of this information. Historical data and analysis should not be taken as an indication or guarantee of any future performance analysis, forecast or prediction. The views expressed regarding market and economic trends are those of the author and not necessarily Amundi Asset Management SAS and are subject to change at any time based on market and other conditions, and there can be no assurance that countries, markets or sectors will perform as expected. These views should not be relied upon as investment advice, a security recommendation, or as an indication of trading for any Amundi product. Investment involves risks, including market, political, liquidity and currency risks.

Furthermore, in no event shall any person involved in the production of this document have any liability for any direct, indirect, special, incidental, punitive, consequential (including, without limitation, lost profits) or any other damages.

Date of first use: 9 October 2024

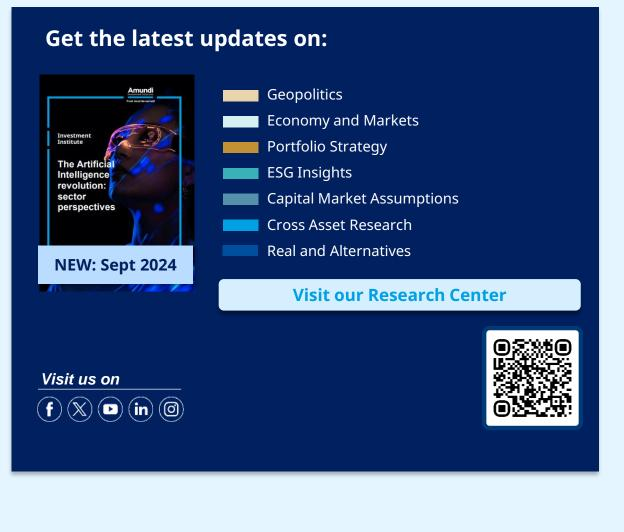
Document issued by Amundi Asset Management, "société par actions simplifiée"- SAS with a capital of €1,143,615,555 -Portfolio manager regulated by the AMF under number GP04000036 – Head office: 90-93 boulevard Pasteur – 75015 Paris – France – 437 574 452 RCS Paris – <u>www.amundi.com</u>

Photo credit: ©iStock/Getty Images Plus - Monty Rakusen.

Amundi Investment Institute

In an increasing complex and changing world, investors need to better understand their environment and the evolution of investment practices in order to define their asset allocation and help construct their portfolios.

This environment spans across economic, financial, geopolitical, societal and environmental dimensions. To help meet this need, Amundi has created the Amundi Investment Institute. This independent research platform brings together Amundi's research, market strategy, investment themes and asset allocation advisory activities under one umbrella; the Amundi Investment Institute. Its aim is to produce and disseminate research and Thought Leadership publications which anticipate and innovate for the benefit of investment teams and clients alike.





Trust must be earned