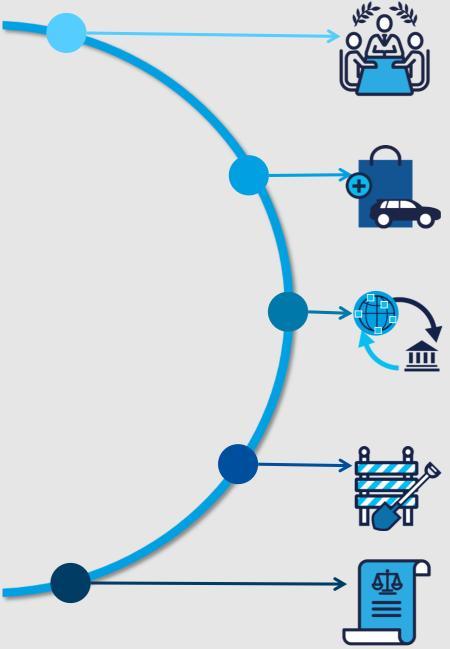


FOCUS ON INDIA

India's opportunity to unlock its potential

INVESTMENT INSIGHTS INFOGRAPHIC

KEY THEMES TO WATCH



A SHIFT FROM AN UNORGANISED TO A FORMAL ECONOMY should attract investment and business. 90% of Indian workers are employed by the informal sector.

THE MIDDLE CLASS ON THE RISE amid favourable demographics that should support growth in coming decades. India has among the youngest populations in an aging world and a large proportion is working age, at around 67%.

THE DEVELOPMENT OF FINANCIAL SECTORS should support financial inclusion. India has the second-highest gross savings rate (30%), after China (46%), but the penetration of long-term saving products is exceptionally low.

AN INFRASTRUCTURE PLAN should support growth through both investment and productivity channels. More than 7,500 projects could be aimed at modernising the country, with a fiscal multiplier effect.

AMBITIOUS STRUCTURAL REFORMS

should reshape the economy in the medium to long term.

A vast majority of sectors should benefit from these reforms.

AMUNDI FORECASTS		GDP GROWTH*	INFLATION*
	2020	-7.1%	6.6%
$oldsymbol{\pi}$	2021	9.0/10.2%	5.3%
/ \	2022	5.2/6.6%	6.2%





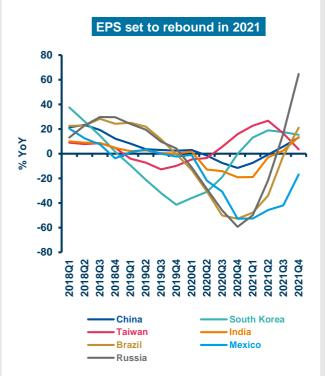
FOCUS ON INDIA

Why investors should look at Indian assets

INVESTMENT INSIGHTS INFOGRAPHIC

INDIAN EQUITIES: KEY OPPORTUNITY FOR ACTIVE INVESTORS

 Indian equities may benefit from a global reflation trade

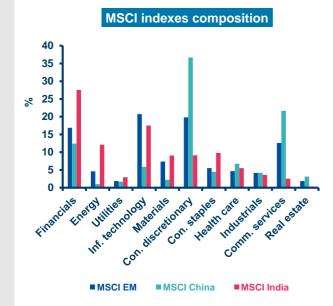


 Good active management has generated significant excess returns in India equity

Cumulative excess return in base currency, %	1 year	3 year	5 year	10 year
Q1 and Q2	2	6	8	68
Q3 and Q4	-7	-15	-28	-33

INDIAN EQUITIES: PROVIDE DIVERSIFICATION IN A GLOBAL PORTFOLIO

 A diverse set of sectoral opportunities compared with the emerging market space



Modest correlation vs China and World equity





Will India fixed income become a source of opportunity as well? Although the new government funding requirements could put pressure on bond yields, investors could look for opportunities in Indian government bonds that could eventually be included in EM indexes, leading to an acceleration of capital flows, as happened for China in 2019-20.





DISCLAIMER

INVESTMENT INSIGHTS INFOGRAPHIC

In the European Union, this document is only for the attention of "Professional" investors as defined in Directive 2014/65/EU dated 15 May 2014 on markets in financial instruments ("MIFID"), to investment services providers and any other professional of the financial industry, and as the case may be in each local regulations and, as far as the offering in Switzerland is concerned, a "Qualified Investor" within the meaning of the provisions of the Swiss Collective Investment Schemes Act of 23 June 2006 (CISA), the Swiss Collective Investment Schemes Ordinance of 22 November 2006 (CISO) and the FINMA's Circular 08/8 on Public Advertising under the Collective Investment Schemes legislation of 20 November 2008. In no event may this material be distributed in the European Union to non "Professional" investors as defined in the MIFID or in each local regulation, or in Switzerland to investors who do not comply with the definition of "qualified investors" as defined in the applicable legislation and regulation. This document is solely for informational purposes. It does not constitute an offer to sell, a solicitation of an offer to buy, or a recommendation of any security or any other product or service. Any securities, products, or services referenced may not be registered for sale with the relevant authority in your jurisdiction and may not be regulated or supervised by any governmental or similar authority in your jurisdiction.

Furthermore, nothing in this document is intended to provide tax, legal, or investment advice and nothing in this document should be construed as a recommendation to buy, sell, or hold any investment or security or to engage in any investment strategy or transaction. There is no guarantee that any targeted performance or forecast will be achieved.

Amundi accepts no liability whatsoever, whether direct or indirect, that may arise from the use of information contained in this material. Amundi can in no way be held responsible for any decision or investment made on the basis of information contained in this material. The information contained in this document is disclosed to you on a confidential basis and shall not be copied, reproduced, modified, translated or distributed without the prior written approval of Amundi, to any third person or entity in any country or jurisdiction which would subject Amundi or any of "the Funds", to any registration requirements within these jurisdictions or where it might be considered as unlawful. Accordingly, this material is for distribution solely in jurisdictions where permitted and to persons who may receive it without breaching applicable legal or regulatory requirements. The information contained in this document is deemed accurate as at the date of publication set out on the first page of this document. Data, opinions and estimates may be changed without notice. You have the right to receive information about the personal information we hold on you. You can obtain a copy of the information we hold on you by sending an email to info@amundi.com. If you are concerned that any of the information we hold on you is incorrect, please contact us at info@amundi.com. Document issued by Amundi Asset Management, "société par actions simplifiée". SAS with a capital of €1,086,262,605 - Portfolio manager regulated by the AMF under number GP04000036 - Head office: 90 boulevard Pasteur - 75015 Paris - France - 437 574 452 RCS Paris - www.amundi.com

Correlation: The degree of association between two or more variables; in finance, it is the degree to which assets or asset class prices have moved in relation to each other. Correlation is expressed by a correlation coefficient that ranges from -1 (always move in opposite direction) through 0 (absolutely independent) to 1 (always move in the same direction). Diversification: Diversification is a strategy that mixes a variety of investments within a portfolio, in an attempt at limiting exposure to any single asset or risk. Diversification does not guarantee a profit or protect against a loss. Source: Amundi, Bloomberg, Data as at March 5, 2021. Past performance table: Amundi on Mornigstar active management data as 15 February 2021 and all domiciles considered for Indian equity Funds. *GDP growth in real terms, 2021 and 2022 a forecast range, inflation is CPI Headline, 2021 and 2022 forecast. Source: Amundi research, Data as at March 23, 2021.

Date of First Use: 6 April 2021. Devised by: Amundi Investment Insights Unit.

The MSCI information may only be used for your internal use, may not be reproduced or redisseminated in any form and may not be used as a basis for or a component of any financial instruments or products or indices. None of the MSCI information is intended to constitute investment advice or a recommendation to make (or refrain from making) any kind of investment decision and may not be relied on as such. Historical data and analysis should not be taken as an indication or guarantee of any future performance analysis, forecast or prediction. The MSCI information is provided on an "as is" basis and the user of this information assumes the entire risk of any use made of this information. MSCI, each of its affiliates and each other person involved in or related to compiling, computing or creating any MSCI information (collectively, the "MSCI Parties") expressly disclaims all warranties (including, without limitation, any warranties of originality, accuracy, completeness, timeliness, non-infringement, merchantability and fitness for a particular purpose) with respect to this information. Without limiting any of the foregoing, in no event shall any MSCI Party have any liability for any direct, indirect, special, incidental, punitive, consequential (including, without limitation, lost profits) or any other damages. ("http://www.mscibarra.com").

