

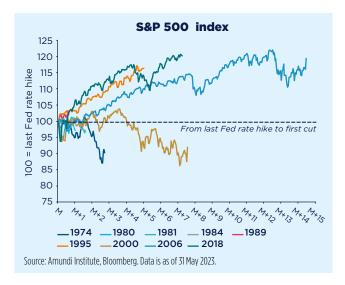
## **Amundi asset class views**

United States			
United States	—	=	Bottom out
US value	+	+	Stable
US growth		-	Bottom out
Europe	<u> </u>	=	Bottom out
Japan	=	=	Stable
China	+	+	Stable
Emerging markets ex-China	=	=/+	Improving
US govies			Stable
US IG corporate	=/+	=/+	Stable
US HY corporate	-		Deteriorating
European govies (core)	_/=	=	Improving
European govies (peripherals)	-/=	=	Improving
Euro IG corporate	=/+	=/+	Improving
Euro HY corporate	-		Deteriorating
China govies	=	=/+	Stable
EM bonds HC	=/+	=/+	Stable
EM bonds LC	+	+	Stable
Commodities	=/+	=	Deteriorating
Currencies (USD vs. G10)	-	-	Stable
	US growth Europe Japan China Emerging markets ex-China US govies US IG corporate US HY corporate European govies (core) European govies (core) Euro IG corporate Euro HY corporate China govies EM bonds HC EM bonds LC	US growthEurope/=Japan=China+Emerging markets ex-China=US govies=/+US govies=/+US IG corporate-/+US HY corporate-European govies (core)-/=European govies (core)-/=Euro IG corporate=/+Euro HY corporate-China govies=EM bonds HC=/+EM bonds LC+Commodities=/+Currencies (USD-/=	US growthEurope-/==Japan==China++Emerging markets==/+Ex-China==/+US govies=/+=/+US govies=/+=/+US G corporate=/+=/+US HY corporateEuropean govies-/==European govies-/==European govies-/==European govies-/==Corporate=/+=/+Euro IG corporate=/+=/+Euro IG corporate=/+=/+Euro Bonds HC=/+=/+EM bonds HC=/++EM bonds LC++Commodities=/+=Currencies (USD



Source: Amundi as of 12 June 2023. Direction of views for H2 2023 refers to the possible evolution of stance on each asset class during the period. Bottom out' means that we see a deterioration first, followed by a recovery.

# DM equity: focus on quality, entry points in the case of correction





### US recession to outweigh the good of a Fed pause

**Caution in equities is still required while Fed rates plateau**. Market performance between when the Fed stops raising rates and the first cut could be positive or negative, depending on economic conditions.

This was positive when there was no recession (1984,1995, and 2018) or when a bubble was building (2006). In our scenario, we see a risk of recession in H2, triggered by a weak earnings seasons in Q2-Q3. As such, we remain on the cautious side for H2.

We consider the current risk-reward as unattractive for equities entering a US recession. However, when inflation drops from high levels, equities tend to react positively earlier when the Fed relaxes monetary policy, as was the case in 1953, 1974, and 1980. As of today, we expect this phase to only happen next year.

### **Quality first, across the board**

In March 2003, the correction of the Growth vs. Value overvaluation found another impulse in favour of Value as the market bottomed out.

Repetition is a strong possibility. In the meantime, we favour quality (low leverage, earnings recurrence and protected dividends). However, **at a regional level**, **the United States — usually a quality play — is too expensive and deserves to be underweight entering H2 2023.** Europe needs a breather and will not be immune to a US recession but looks a bit better due to its exposure to China's recovery and is really cheap. **Japan is an interesting diversifier** due to its unhedged currency (domestic recovery, China exposure and improving corporate governance).



**Éric MIJOT** Head of Global Equity Strategy - Amundi Institute



Fabio DI GIANSANTE Head of Large Cap Equity, Europe

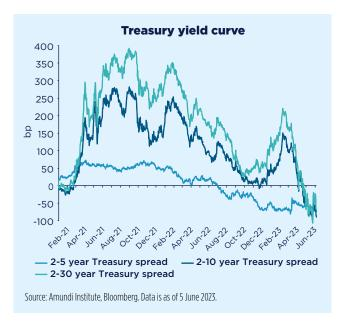


Marco PIRONDINI Head of Equities, US



Kenneth J. TAUBES CIO of US Investment Management

# DM fixed income: stay with quality credit and core govies





### Core govies: good value and diversification qualities

DM fixed income investors remain focused on sticky inflation and the need for CB to do more. **We expect the Fed to push the US economy into recession** to bring inflation closer to 2%. **The ECB remains focused on inflation** despite disappointing economic data and Germany's slide into recession. In the Eurozone, growth should remain subdued and inflation sticky.

**On fixed income markets, in the United States** this translates into a slightly positive stance on duration. We see curve steepening opportunities (5-30y). In the **Eurozone**, investors should stay slightly underweight on duration and move gradually towards neutrality. Inflation protection strategies remain in focus for H2 2023. Overall, **core government bonds** retain good value and investors can consider bonds as risk diversifiers in the current market environment. At this stage, most of the expected tightening is already reflected in current yields, especially for US rates.

### Investment Grade favoured in an economic slowdown

The upcoming economic slowdown is not priced by credit markets. We maintain a quality focus, with a preference for Investment Grade credit over High Yield.

The impact of monetary tightening on corporate fundamentals has been limited so far, because of the huge liquidity accumulated during the Covid-19 crisis and low short-term refinancing needs.

The transition towards higher funding costs will be more painful and faster for low HY-rated corporates, which have less ability to generate cash flow and higher shortterm refinancing needs. Current valuations do not reflect this risk. As such, we favour quality credit, for which fundamentals remain good and valuations fair or even very cheap for European investment grade.



Valentine AINOUZ Head of Global Fixed Income Strategy - Amundi Institute



Amaury D'ORSAY Head of Fixed Income

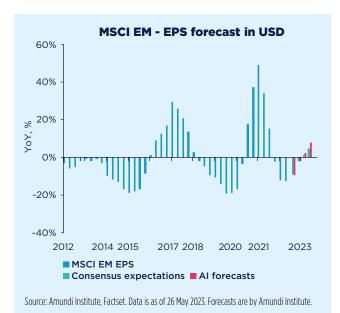


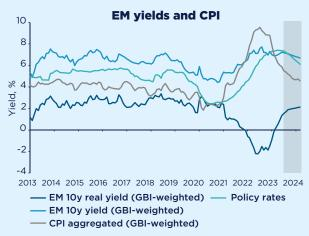
Jonathan DUENSING Head of Fixed Income, US



Kenneth J. TAUBES CIO of US Investment Management

## EM assets favoured due to tamer inflation and earnings recovery





#### Source: Amundi Institute, Bloomberg. Data is as of 26 May 2023. Forecasts are by Amundi Institute.

### EM equity: earnings growth is back in EMEA and Asia

After a challenging first half of the year for EM equity, harmed by negative sentiment towards China, **we expect a better environment in H2 2023.** EM equity could benefit from: 1) attractive valuations, particularly in LatAm and EMEA; 2) the approach of an **end to the Fed tightening** cycle (possibly transmitted into EM CB easing); 3) the expected **dollar depreciation.** 

We expect earnings to return to positive YoY growth after two negative quarters — especially in EMEA and EM Asia — as EM economics should prove relatively more resilient in terms of growth trends compared to developed economies. **Margins started to recover in Q1 2023.** This trend should continue in H2. In China, we see the risk-reward ratio as being more favourable for A-shares (onshore) than for H-shares (offshore) markets amid high geopolitical risk. We maintain a positive outlook on Brazil, but we are closely monitoring the progress of fiscal reforms.

### EM fixed income: attractive yields and spreads

While EM bond yields have dropped in H12023, the asset class still offers an appealing entry point in terms of spread and carry, supported by a weakening dollar. We maintain an upbeat outlook, particularly for LatAm, where the hiking cycle has ended and should reverse in H2 2023 over decelerating inflation. Hard-currency bonds are expected to yield high-single-digit returns on a six-month horizon and volatility remains limited. We favour HY, which offers more appealing valuations. Conditions in the EM corporate bond space are improving, with corporate net leverage levels well below those in the United States. Additionally, EM HY corporate defaults have peaked and should moderate in 2023 in LatAm and EMEA. However, China's real estate sector still poses risks.



Alessia BERARDI Head of Emerging Macro Strategy - Amundi Institute



Patrice LEMONNIER Head of Emerging Markets Equity



**Sergei STRIGO** Co-Head of Emerging Markets Fixed Income



Yerlan SYZDYKOV Global Head of Emerging Markets

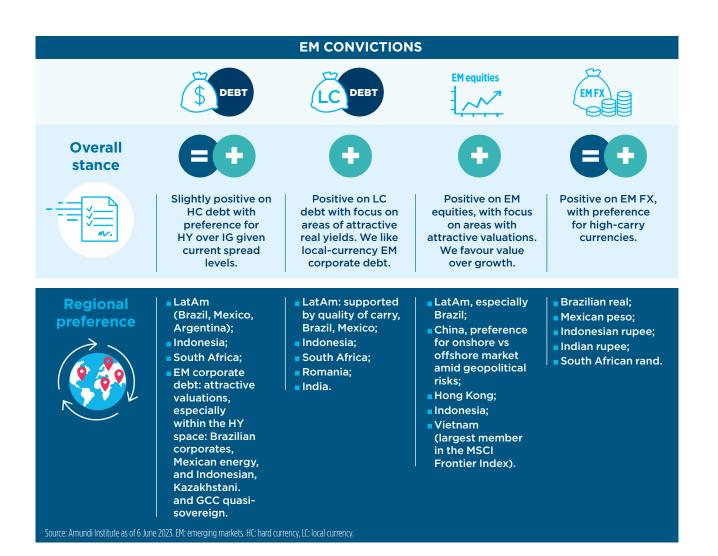


Source: Amundi Institute's calculation on Bloomberg data. Data is as of 5 June 2023. Chart shows top and bottom five EM currencies based on their expected upside according to Al's expected upside.

### EM currencies: recovery is on track

As the US economy loses its exceptionalism in economic growth and interest rates, investors should look elsewhere for higher returns, leading to a **shift away from the dollar.** With the end of the Fed tightening cycle, EM CB should turn towards an easing cycle, thanks to peaking inflation rates which should be on a declining trend in H2 2023. While undervaluation and light positioning on EM currencies could contribute to an asset class recovery, **we recommend a selective approach.** We focus on commodity-exporter currencies, thanks to a resilient commodity cycle - driven more by supply than by demand - as well as high-carry currencies such as those in LatAm. Meanwhile, EMEA currencies may be harmed by their high vulnerability and persistent inflation.

<sup>66</sup>The approaching end of the US tightening cycle, prospects of a weaker US dollar, stabilising or falling inflation, and an earnings recovery could make EM assets shine in H2. Country-specific assessments should lead to investment opportunities, which we particularly see in Asia and LatAm, both for equities and fixed income.<sup>99</sup>



Marketing material for professional investors only



MID-YEAR OUTLOOK CROSS ASSET INVESTMENT STRATEGY SPECIAL EDITION

### INVESTMENT CONVICTIONS





Jean-Baptiste BERTHON Senior Cross Asset Strategist -Amundi Institute

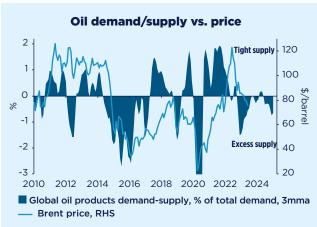


Francesco SANDRINI Head of Multi-Asset Strategies

## Oil to firm on evidence of tightness

Oil demand and prices are cyclical, sensitive to the economy and to consumer reaction to high prices. Yet, oil has disconnected from macro forces several times in the past. This has occurred when supply could be adjusted quickly, when macro

deterioration was manageable or in times of an oil supply shock. We foresee oil demand to stay resilient, supported by China's decoupling and amid a manageable contraction of the global economy. OPEC+ also has the upper hand - without heavy competition from US producers, with declining Western leverage and thanks to DM's chronic underinvestment - allowing the cartel to act on supply more decisively. Following a period of range trading, we see prices gaining traction later in H2 upon evidence of market tightness. We then expect Brent to reach \$90/barel.

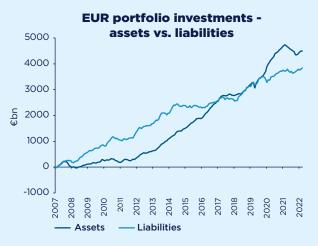


Source: Amundi Institute, Bloomberg, EIA, Macrobond as of 23 May 2023. Estimates are by EIA.

### INVESTMENT CONVICTIONS

# Another cyclical test for the dollar's hegemony

In the past, the financial industry tended to downplay the USD's dominance in global markets. While reality has invalidated this pattern – USD remains involved in 90% of global transactions – the current cycle has strengthened the argument. USD overvaluation is part of the story, but global capital flows may also be involved this time. A gradual repricing of the Fed's rate path is the cyclical condition that we expect



will reconnect the USD to where it should trade, based on the regime shift we experienced last year. The amount of outstanding negative-yielding global debt has plunged, and the interesting asymmetry arising from global portfolio activity - the potential for EUR-based investors to repatriate vast amounts of money into domestic bond markets - suggests a weaker USD profile moving into year-end.





**Federico CESARINI** Head of DM FX -Amundi Institute



Lauren CROSNIER Global Head of FX

Source: Amundi Institute's analysis on ECB data as of 22 May 2023.



MID-YEAR OUTLOOK CROSS ASSET INVESTMENT STRATEGY SPECIAL EDITION

### INVESTMENT CONVICTIONS



### Alpha makes up for poor market conditions

We are at a complex, macro inflection point, shifting from rate hikes to a growth slowdown. Opposite forces will fuel above-par volatility, opening markettiming windows. CB are nearing peak rates, but sticky inflation will keep some unpredictability in bonds, providing relative rather than directional trades for macro managers. Meanwhile, the impact of tightening will deepen the growth slowdown, yet remain orderly thanks to China's growth acceleration. Alpha should see asset differentiation with reasonable correlations, prices trading closer to fundamentals and country arbitrages. Worsening funding access and costs will reveal hidden leverage. Without a hard landing, dislocations should be limited, providing extra alpha for bottom-up pickers. With markets staying versatile for longer, managers will remain focused on alpha, mitigating milder beta contributions. Managers' positions remain cautious, but gross exposures suggest no shortage of ideas. Macro inflections

Hedge fund strategies H2 2023 outlook					
	_	N	+		
Directional					
Market neutral					
Merger arbitrage					
Special situations					
L/S credit					
FI EM arbitrage					
FI macro arbitrage					
Global macro					
CTAs					
	Directional Market neutral Merger arbitrage Special situations L/S credit FI EM arbitrage FI macro arbitrage Global macro	DirectionalMarket neutralMerger arbitrageSpecial situationsL/S creditFI EM arbitrageFI macro arbitrageGlobal macro	Image: matrix of the second		

Source: Amundi Institute as of May 2023.

are uncomfortable for **top-down styles**, but the medium-term outlook is promising. Alpha is already supporting bottom-up strategies, waiting for more catalysts and better valuations to deploy fully.

### INVESTMENT CONVICTIONS

## Private markets: look for resilient assets

Listed and private markets have not yet repriced for a worsening outlook. Looking ahead, while some areas could be affected by these weaker dynamics, we expected private markets to remain resilient with some differentiation among assets. We particularly **favour infrastructure** thanks to its cash-flow features, stable pricing and strong growth outlook, which is being boosted by the energy transition. Along with public funding, private capital is required to build

Private markets outlook for H2 2023						
	Infrastruc.	Private equity	Private debt	Real estate		
H2 outlook	++	<b>-/</b> =	+	—		
Entry opportunities over the next five years	=	+	+	=		
Inflation protection	++	=	++	+		
Diversification benefit	+++	+	+	++		

Source: Amundi Real Assets qualitative assessment as of 10 June 2023. Infrastruc. = Infrastructure. For illustrative purposes only, on a scale ranging from --- to +++.

renewable energy plants as well as enhance the digitalisation of networks. We also remain positive on private debt, as these assets are diversifiers that benefit from strong bargaining power in negotiating lending contracts, as bank financing remains constrained. In the **private equity** space, many non-cyclical businesses (e.g., healthcare) possess pricing power and are profiting from strong structural growth trends. Conversely, cyclical businesses (less represented in this space) may be challenged. Turning to **real estate**, interest rate rises have been difficult for investors, but can create opportunities; inflation should favour rent indexation for ongoing leases. Over a mediumterm horizon, current valuations offer an attractive entry point for investors, although a selective approach remains vital.

MID-YEAR OUTLOOK CROSS ASSET INVESTMENT STRATEGY SPECIAL EDITION

INFOGRAPHIC - ESG

## **Main themes in Net Zero investing**



We believe **water scarcity** risk is high and needs to be addressed with technological innovation. By recycling water, manufacturers reduce their dependency on freshwater resources, eliminate the need for extraction and, consequently, conserve natural resources. Treating wastewater can cut its emissions by 33%. We favour both water utilities - which are a mix of water supply and wastewater treatment operations - and water quality companies, which provide water treatment equipment and services.

33% Treating wastewater can

cut emissions by 33%.

Source: International Water Association, May 2020.



x3

To reach Net Zero emissions by 2050, global annual clean energy investment will need to more than triple by 2030.

Source: IEA, "Net Zero by 2050", October 2021.

According to the International Energy Agency, **renewable energy** should account for 60% of the world's total electricity production by 2030 and 90% by 2050. Investors can gain exposure to this theme by investing in renewable energy operators/utilities and suppliers of renewable energy equipment for wind, solar, or hydro markets.



Another area of concern are the GHG emissions linked to the **production of uneaten food.** A notable amount is lost in supply chains due to a lack of refrigeration or spoilage during transport. In our view, there are strong tailwinds for innovative companies that can reduce food waste emissions. Investors can play this theme across the value chain, a good example being companies which produce fuel-efficient refrigeration units.

Food waste accounts for 6% of global GHG emissions. Source: Our World In Data, March 2020.

Real estate

39% Buildings contribute 39% of gross annual carbon emissions globally.

Source: Our World In Data, March 2020.

**Real estate** impacts energy efficiency, air quality, water and waste management, as well as biodiversity preservation. In this space, investors can look for companies that play a key role in facilitating the transition, such as building insulation businesses. These can play a major role in liaising with their suppliers to reduce carbon emissions across their value chains.



**Green bonds** issued by governments or supranational entities channel money into green projects, particularly in EM. These projects are focused on areas such as energy efficiency, clean energy and climate change adaptation. Being less volatile than conventional bonds, they are considered an attractive investment vehicle. **Sustainability-linked bonds (SLB)** incentivise issuers' achievement of predefined sustainability / ESG goals through KPIs and sustainability performance targets within a predefined timeline. These tools are another way to finance the energy transition.

## >60%

Over 60% of SLB KPIs are linked to GHG emissions.

Source: CMS study of the KPIs used in SLBs, May 2023.

### **IMPORTANT INFORMATION**

This document is solely for informational purposes.

This document does not constitute an offer to sell, a solicitation of an offer to buy, or a recommendation of any security or any other product or service. Any securities, products, or services referenced may not be registered for sale with the relevant authority in your jurisdiction and may not be regulated or supervised by any governmental or similar authority in your jurisdiction.

Any information contained in this document may only be used for your internal use, may not be reproduced or redisseminated in any form and may not be used as a basis for or a component of any financial instruments or products or indices.

Furthermore, nothing in this document is intended to provide tax, legal, or investment advice.

Unless otherwise stated, all information contained in this document is from Amundi Asset Management SAS and is as of 20 June 2023. Diversification does not guarantee a profit or protect against a loss. This document is provided on an "as is" basis and the user of this information assumes the entire risk of any use made of this information. Historical data and analysis should not be taken as an indication or guarantee of any future performance analysis, forecast or prediction. The views expressed regarding market and economic trends are those of the author and not necessarily Amundi Asset Management SAS and are subject to change at any time based on market and other conditions, and there can be no assurance that countries, markets or sectors will perform as expected. These views should not be relied upon as investment advice, a security recommendation, or as an indication of trading for any Amundi product. Investment involves risks, including market, political, liquidity and currency risks.

Furthermore, in no event shall any person involved in the production of this document have any liability for any direct, indirect, special, incidental, punitive, consequential (including, without limitation, lost profits) or any other damages.

Date of first use: 22 June 2023.

Document issued by Amundi Asset Management, "société par actions simplifiée"- SAS with a capital of €1,143,615,555 -Portfolio manager regulated by the AMF under number GP04000036 - Head office: 90-93 boulevard Pasteur - 75015 Paris - France - 437 574 452 RCS Paris - www.amundi.com

Photo credit: ©iStock/Getty Images Plus - Robin Thom.

### **Amundi Institute contributors**

AINOUZ Valentine, Head of Global Fixed Income Strategy, CFA BERARDI Alessia.

Head of Emerging Macro and Strategy Research

BERTHON Jean-Baptiste, Senior Cross-Asset Strategist

BERTONCINI Sergio, Senior Fixed Income Strategist

BOROWSKI Didier, Head of Macro Policy

CARULLA Pol, Investment Insights and Client Division Specialist

**CESARINI Federico,** Head of DM FX, Cross Asset Strategist

DHINGRA Ujjwal, Investment Insights and Client Division Specialist

DI SILVIO Silvia, Cross Asset Research Macro Strategist

DROZDZIK Patryk, Senior EM Macro Strategist

**GEORGES Delphine,** Senior Fixed Income Strategist

HERVÉ Karine, Senior EM Macro Strategist

HUANG Claire, Senior EM Macro Strategist

MIJOT Éric Head of Global Equity Strategy

PORTELLI Lorenzo, Head of Cross Asset Strategy, Head of Research at Amundi Italy

PRADHAN Mahmood Head of Global Macroeconomics

ROSENBERG Anna, Head of Geopolitics

**USARDI Annalisa,** Senior Economist, CFA

VARTANESYAN Sosi, Senior Sovereign Analyst

### **Chief editors**

**DEFEND Monica,** Head of Amundi Institute

**MORTIER Vincent,** Group Chief Investment Officer

GERMANO Matteo, Deputy Group Chief Investment Officer

#### Editors

BERTINO Claudia, Head of Amundi Investment Insights & Publishing FIOROT Laura, Head of Investment Insights & Client Division

#### **Deputy editors**

PANELLI Francesca, Investment Insights and Client Division Specialist PERRIER Tristan,

Macroeconomist and Investment Insights Specialist

#### Investment platforms leadership teams

Amaury D'ORSAY, Head of Fixed Income

John O'TOOLE, Head of Multi-Asset Investment Solutions

Francesco SANDRINI, Head of Multi-Asset Strategies

**Yerlan SYZDYKOV,** Head of Emerging Markets

Kenneth J. TAUBES, CIO of US Investment Management

