

# 2024: a more challenging context for the Fed's pivot

We have markedly revised up our forecast for US growth, in particular for H1 2024. We continue to expect GDP growth to decelerate below its potential pace over the next few quarters, before recovering in 2025. Regarding inflation, although the downward trend in core CPI inflation has recently stalled, we think that the disinflationary process will continue, albeit along a bumpy road with stickier dynamics. The Fed will still be in a position to pivot towards rate cuts and we expect 75 bps of cuts in 2024 (vs 40 bps by markets) as: 1) monetary policy remains restrictive and will become more restrictive as inflation declines; 2) growth will slow down; and 3) recent inflation data have not altered our year-end projections.

Easier financial conditions have supported growth so far, although the recent repricing of expectations about the Fed has produced some tightening. As long as financing conditions remain broadly accommodative, the odds of a recession will remain low. Also, the recent CBO (Congressional Budget Office) upward revision to population growth and labour supply, not previously accounted for, increases the probability of a "soft landing" scenario: higher potential growth and easing wage and inflationary pressures. Nonetheless, we still expect a deceleration to materialise as small businesses and lower-income households are likely to continue suffering in the high interest rate environment, while the recent relative tightening of financial market conditions and the increase in oil prices may compound and contribute to slowing the economy. We expect consumption to moderate as even the excess savings of middle-income households will be depleted soon. This should lead to a gradual increase in savings. We project core inflation to be stickier for longer at around 2.5%-3%, with momentum likely to remain strong, especially during H1; importantly, we do not expect a reacceleration of core inflation.

AUTHORS

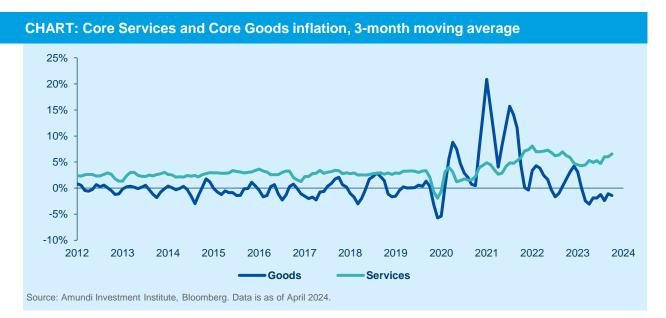
### MAHMOOD PRADHAN

HEAD OF GLOBAL MACROECONOMICS -AMUNDI INVESTMENT INSTITUTE

# ANNALISA USARDI, CFA

SENIOR ECONOMIST -AMUNDI INVESTMENT INSTITUTE

We expect 75 bps of rate cuts in 2024 as monetary policy remains restrictive, growth will slow down, and inflation data do not alter our projections.

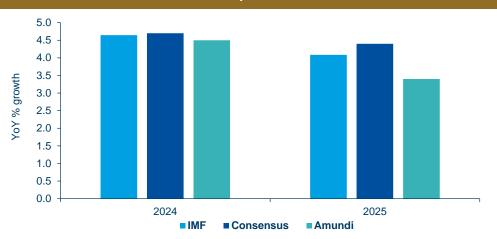




### CHINA

# **Domestic demand stalemate**

### **CHART: China GDP forecast comparison**



AUTHORS

# **CLAIRE HUANG**

SENIOR EM MACRO STRATEGIST -AMUNDI INVESTMENT INSTITUTE

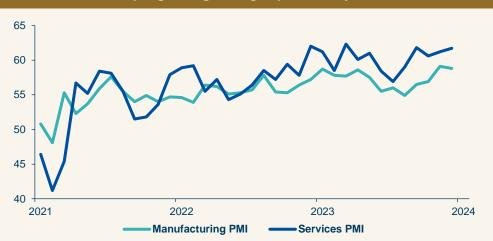
Source: Amundi Investment Institute, CEIC, IMF. Data is as of 25 April 2024.

Real GDP exceeded expectations in Q1, growing by 5.3% YoY. This prompted us to revise our full-year forecast to 4.5%, up from the previous 3.9%. However, this revision is entirely retrospective. We lowered our growth forecast for Q2, anticipating a reversal of consumption momentum and an acceleration of the housing market decline. In contrast, export growth strength is likely to continue in Q2, supporting industrial production. After Q1 data, there is no urgency to step up fiscal stimulus despite persistent deflationary pressures. Our conviction of additional monetary easing has also decreased.

### INDIA

# India's economy remains robust

CHART: PMIs keep signalling strong expansionary business conditions



AUTHORS

### ALESSIA BERARDI

HEAD OF EMERGING
MACRO STRATEGY –
AMUNDI INVESTMENT
INSTITUTE

Source: Amundi Investment Institute, Bloomberg. Data is as of 2 May 2024.

The economic outlook remains robust. Q1 high-frequency data keep showing economic acceleration in credit, electricity generation, steel and cement production. Moving into Q2, Manufacturing and Services PMIs (58.8 and 61.7 respectively in April) continue to signal strong expansionary business conditions. Elections are ongoing (results are expected by early June) and the country's economic performance remains one of the key factors behind the consensual view of Modi winning a third term. On the monetary policy side, India appears more insulated vis a vis the market repricing of the Fed Fund dynamics: RBI is not in a rush to cut and, in any case, the room is quite limited (25/50bps by the end of the year).



### MACROECONOMIC SNAPSHOT



Even though we still expect a deceleration in the US economy later in the year, we slightly revised up our growth rate for GDP in 2024 based on stronger momentum and expected performance in H1. We also project core inflation to remain stickier for a bit longer than previously expected as momentum is likely to remain more solid in the first half of the year.



Positive signals from business surveys and a slightly better outlook for domestic demand and trade (exports) make us think that the Eurozone could grow in 2024, slightly more than we previously expected. Headline inflation data surprised us on the downside, while core inflation remains on the path that we have previously outlined, as we expect it to progressively slow towards target, with some volatility among countries.



Although the outlook for the UK remains subdued in 2024 (as domestic demand fundamentals are still relatively weak), we are now more positive than before, as headline inflation is falling relatively quickly and real disposable income is increasing, thus we have revised up our growth forecast for 2024. Core inflation is also proceeding towards target, which will be reached in 2025.



With real wage growth staying negative in Japan, private consumption remained soft in Q1. Underlying inflation indicators have cooled further to around 2% or below. While the BoJ is caught between a rock and a hard place, facing a quickly depreciating currency, we believe the Bank will prioritise its inflation target among others, maintaining accommodative financial conditions to allow wage-inflation dynamics to take deeper root.

At its 26 April meeting, the Central Bank of Russia (CBR) left the policy rate unchanged again at 16% with a hawkish tone suggesting higher rates for longer. According to the CBR, while inflationary pressures were gradually easing, they remained strong with domestic demand outstripping supply in a tight labour market. The CBR raised its forecast for the average key rate in 2024 and 2025 to 15.0–16.0% and 10.0–12.0%, respectively. The CBR also revised its 2024 real GDP growth forecast higher to 2.5-3.5% from 1-2%.



The Ukraine-Russia war continues with the risk of spilling over into 2025. In the meantime, Ukraine is in need of more aid from its allies. The country received approval for \$61bn of aid from the US in the form of a loan, most of which is earmarked for the purpose of military equipment purchases. On the other hand, the seizure and use of Russia's frozen reserves is looking unlikely, except for the accumulated interest on the part invested at Euroclear, which is around \$5bn – not even equivalent to two months of Ukraine's budgetary funding needs.



Brazil's economic activity is picking up YTD after stagnating in 2H23 thanks to declining interest rates, some fiscal stimulus (via 'precatorios') and (min) wage hikes. Inflation is moderating but, like the rest of the world, it is suffering from the 'last mile' syndrome – services inflation is sticky due to solid labour market conditions. Banco Central do Brasil has turned more hawkish as a response to tighter global financial conditions but also domestic fiscal deterioration. Lula's administration has indeed revised its 24/25 budget target lower.



After catching a breather at the turn of the year, the Mexican economy is regaining momentum as highlighted by February's activity prints. Inflation is moderating again but the dichotomy between core goods and services persists. In light of that, Banxico seems to want to remove emergency hikes in a discontinuous fashion even if the Fed stays high for longer. The domestic elections on 2 June should result in policy continuity with a bit more of a business, environment and security-friendly approach.





### CENTRAL BANKS WATCH

# Fed diverging from main DM central banks; EM peers turning slightly more cautious

### **Developed Markets**

The Fed is taking a different turn from other major central banks. The US economy remains remarkably strong and inflation has reaccelerated over the past three months, despite high interest rates. Jerome Powell said that persistently elevated inflation will probably delay any Fed interest rate cuts until later this year, opening the door to a period of higher-forlonger rates.

Conversely, the June ECB rate cut remains firmly in play if there are "no surprises". Some ECB members state that the ECB should cut interest rates in June to avoid falling behind the inflation curve.

Bank of England Governor Andrew Bailey also remarked that the outlook in Europe differed from that in the US and voiced **optimism that UK inflation was falling.** 

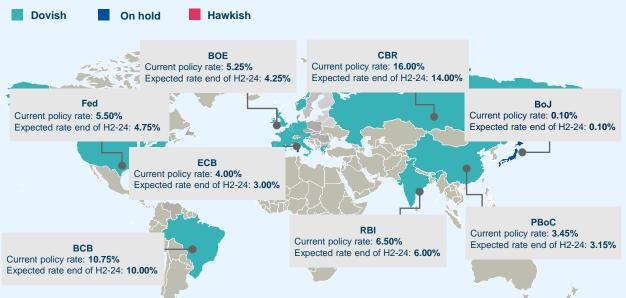
A "higher-for-longer" Fed also puts the BoJ under pressure. The Yen has done nothing but weaken since the end of negative rates.

### **Emerging Markets**

Robust US economic data and sticky US inflation prints have led to a 'higher for longer' Fed repricing that the EM central banks have clearly made a note of. Emerging central bankers have become more cautious in South East Asia, where Bank Indonesia has even felt compelled to raise interest rates on the back of Indonesian Rupiah weakness, and in the LatAm region, where BCB (Brazil) shortened its forward guidance even before the 'last mile' tantrum and fiscal events which have deteriorated the consolidation outlook occurred.

But the Fed's extended 'wait and see' stance does not mean EM easing cycles won't continue. On the contrary, policy rates are very likely to be reduced further from already (mostly) contractionary levels thanks to moderating inflation, better fundamentals and cleaner external positions, but with the caution and flexibility that the uncertain global (Fed and geopolitics) and domestic (sticky services inflation) environment very much requires. We suspect markets will be content with such an EM CB bias.

### Upcoming rate decision meeting and Amundi's assessment for H2 2024



Source: Amundi Investment Institute as of 24 April 2024. Amundi's assessment of central bank rates trend is based on Amundi Investment Institute's forward-looking judgement of policy rates direction, based on our intake from forward guidance and CB communication. For the Federal Reserve, current rate refers to the upper bound of the target range. For the BoJ, current rate refers to the upper bound of the target range.

KEY DATES

9 MayBOE Monetary PolicyCommittee meeting

**6 June**ECB Governing Council meeting

**12 June**US Federal Open Market
Committee (FOMC) meeting



### GEOPOLITICS

# The geopolitical heat is rising

Not only did we witness a heightening of tensions in the Middle East during the last few weeks, but the geopolitical temperature has also increased overall. Our analysis points to the 2020s remaining a period of growing geopolitical risk for a variety of reasons. In a historical comparison, the level of tension witnessed up until 2024 is comparable to that seen during the Cold War. The 2020s have already seen a rapid succession of multiple crises with a global impact. Our data shows that more countries are now driving geopolitical risk as more bilateral relations are souring. Furthermore, there are even more sanctions and export controls, natural resources used for political leverage... effectively amounting to growing economic warfare and this increases the risk of hot war. The interests of Iran, Russia and North Korea are aligning and, while China is not a rogue state, it has increasingly common interests with Russia and Iran as tensions in the South China Sea mount. The next US administration will preside over worsening China ties, no matter who sits in the White House. The recent 'tit for tat' between Iran and Israel means a new direct front has opened. On top of this, there are the threats posed by AI and climate change. While inflation is not driven merely by geopolitics, all geopolitical trends put upward pressure on costs: on-shoring, near-shoring, rerouting, sanctions adaption and monitoring, defence spending, fiscally expansionary and protectionist governments, and growing risk premia - to name but a few.

### POLICY

# EU: New proposals to deepen the CMU

Christian Noyer (former Governor of the Banque de France) has just submitted his report for ambitious proposals to deepen the Capital Market Union (CMU). The starting point is well known: Europe faces massive investment needs (to finance the green and digital transitions), which, from now until 2030, are estimated at around €1,000bn a year. Moreover, there is a growing need for defence to also be included. Yet, neither governments nor banks will be in a position to support such an investment effort. Governments, because public debt ratios have risen sharply in recent years; banks, because they already dominate corporate financing and are subject to greater capital constraints.

It will thus be essential to mobilise the very abundant household financial savings (over €35,000bn), which are poorly allocated. Europe exports its savings by acquiring foreign debt securities and imports the equity needed to develop its businesses. This poor allocation is detrimental to the returns offered to European savers. The Noyer report proposes a new approach to deepen the CMU, including the creation of long-term savings products to better channel household savings into the European economy. The taxation of savings products favours bond investments to the detriment of equities. This penalises long-term investment, which helps to explain the underinvestment in Europe and widens the gap with the US. The report also recommends bold and decisive action to relaunch the securitisation market, with a European guarantee of last resort for the securitisation of mortgage loans or loans to SMEs.

### AUTHORS

### ANNA ROSENBERG

HEAD OF GEOPOLITICS -AMUNDI INVESTMENT INSTITUTE



### AUTHORS

# DIDIER BOROWSKI

HEAD OF MACRO POLICY RESEARCH -AMUNDI INVESTMENT INSTITUTE





# Main and alternative scenarios

Probability 70%

# **MAIN SCENARIO** Resilient multi speed growth

# Ukraine/Russia: ongoing fighting (no ceasefire in sight).

- Israel: Higher risk of escalation. But conflict to stay local.
- China/US: a controlled downward trajectory.
- More protectionism, friendshoring
- Disinflation trend in place but slower, sticky core
- DM CBs: Fed funds rate -75bp by end-24, ECB -100bp. Starting cutting cycle over summer with the ECB
- Most EM CBs at peak rates.
- Different fiscal policies: restrictive stance in the EU, negative impulse in the US; moderate measures in China.
- Resilient multispeed growth: slow recovery in Europe; a mild deceleration in the US; controlled deceleration in China.
- Growth gap still in favour of EM.

Climate change hampers growth and exacerbates stagflationary trends.

### Probability 20%

### **DOWNSIDE SCENARIO** Renewed stagflationary pressure

- Worsening Ukraine war.
- Extension of the conflict in the Middle East / Red Sea.
- More protectionism and increased retaliation to protectionist measures.
- Sticky or resurging inflation leads to tighter financial conditions.
- Financial stress.
- Central banks initially refrain from cutting rates because of inflation. A possible recession could lead to rate cuts, but only later.
- Recessionary outlook.

Further delays with more adverse climate events.

# Probability 10%

### **UPSIDE SCENARIO** More disinflation with productivity gains

- De-escalation / ceasefire in Ukraine.
- End of the Israel / Hamas war.
- Lower energy / food prices.
- Fewer rate cuts than in the central scenario.

- Growth returns to potential in Europe and remains at potential in the United States.
- Orderly transition coordinated across regions.



**NFLATION & POLICY MIX** 

### Risks to central scenario

**Probability** 



LOW

15%

20%

25%

**Market disruption** triggered by credit event or other accidents

10%

CBs wrongly calibrating monetary policy leading to a recession

**Geopolitical crisis** with global spillovers Reacceleration of inflation (US)

Positive for US Treasuries, cash and gold.

Positive for cash, JPY, gold,

quality vs growth, and defensives vs cyclicals. Positive for DM govies, cash, gold, USD, volatility, defensive assets and oil.

Positive for TIPS, gold, commodity FX and real

Negative for credit.

Negative for risky assets and commodity exporters.

Negative for credit, equities and EM.

Negative for bonds, equities, DM FX and EM assets.

Source: Amundi Investment Institute as of 29 April 2024. DM: developed markets. EM: emerging markets. CB: central banks. USD: US dollar. TIPS: Treasury inflation-protected securities. FX: foreign exchange markets...



AMUNDI INVESTMENT INSTITUTE MODELS

# Combining Economic and Inflation Cycles: Amundi Twin Phazers

- The rationale: the complex environment we have witnessed in the postpandemic years has reinforced the notion of a strong interconnection between economic-financial regimes and inflation dynamics. The role of monetary policy in such an intricate context has become an even more relevant driver of financial markets and debt sustainability. As a result, Amundi Investment Institute leverages the synergy of its Advanced Investment Phazer and Inflation Phazer: the Twin Phazers.
- Model setup: the combination of the 5x5 regimes defined by the two *Phazers* results in 25 states of the world. According to their characterstics, these can be grouped into 4 broad categories: 1) *Normal conditions*, reflecting the 4 typical economic cycles and inflation centred around central banks targets; 2) *Exceptional Inflation conditions* reflecting hyperinflation; 3) *Exceptional Liquidity conditions* reflecting extremely expansive unconventional monetary policies in times of subdued inflation; 4) An *uncharted territory* of extreme easing of monetary policy during times of hyper hyper-inflation. We then analyse the historical behaviour of the main asset classes through each of these broad regimes, aiming to find recurring patterns for performance and correlations.
- Goal: the aim of the tool is to define the asset allocation that best fits each interconnection of regimes, taking into account both the most likely scenario and alternative ones.
- Model output: it is a probability distribution that covers every combination of the 5x5 regimes, along with the respective allocation that historically delivered the optimal return/risk profile in a diversified portfolio.

AUTHORS

### LORENZO PORTELLI

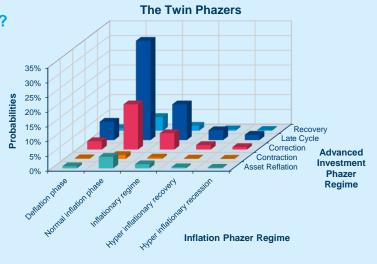
HEAD OF CROSS
ASSET STRATEGY,
HEAD OF RESEARCH
AT AMUNDI ITALY AMUNDI INVESTMENT
INSTITUTE

Stocks-bonds correlation is highly dependent on inflation dynamics through the business cycle.

### CHART: Late Cycle paired with Normal Inflation in 2024

# What are the current signals?

- The central scenario for the rest of 2024 is Late Cycle, within a context of Normal Inflation. Price pressures stabilising to more conventional levels suggest decreasing а correlation between equity and bond returns, with the latter gradually getting back their hedging properties versus risky assets in a balanced portfolio context.
- Late Cycle favours a positive stance on developed markets equity and high quality credit. Potential risks of stickier inflation suggest keeping a moderate exposure to cyclical commodities.



Source: Amundi Investment Institute, Bloomberg. Data is as of 19 April 2024.



# AUTHORS

# EQUITIES IN CHARTS

# DM: A breather and a broadening would make sense

### **CHART: US Equity vs Bonds and ISM Manufacturing**



### **ERIC MIJOT**

HEAD OF GLOBAL EQUITY STRATEGY -AMUNDI INVESTMENT INSTITUTE

Source: Amundi Investment Institute, LSEG Datastream. Data is as of 17 April 2024. RI: total returns.

In the US, the performance of equity vs bonds is consistent with ISM manufacturing being back to 60. This is one way to say that a lot is currently in the price, which argues for a breather. As ISM manufacturing, a good proxy of earnings, is effectively rising and is now just above 50, it argues for a broadening of participation.

# EM: Local policies support China's momentum

### CHART: China outperformed the other EM indices in April



### AUTHORS

### ALESSIA BERARDI

HEAD OF EMERGING MACRO STRATEGY – AMUNDI INVESTMENT INSTITUTE

Source: Amundi Investment Institute, Factset. Data is as of 26 April 2024.

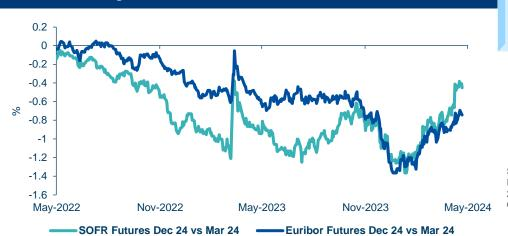
Investors are still cautious but, overall, China stocks gained momentum in recent weeks thanks to a recovery in property stocks on hopes of more policies aimed at destocking and the restrictive property policy easing in Tier-1 cities.



### BONDS IN CHARTS

# DM: Pricing of Fed and ECB easing for 2024 – a gap is opening up

### CHART: Pricing of rate cuts for the Fed and the ECB



AUTHORS

### VALENTINE AINOUZ

HEAD OF GLOBAL FIXED INCOME STRATEGY - AMUNDI INVESTMENT INSTITUTE

Source: Amundi Investment Institute, Bloomberg. Data is as of 24 April 2024. SOFR: Secured Overnight Financing Rate.

The Fed is taking a different turn from the other major central banks. Powell says the Fed wants to see 'more good inflation readings' before it can cut rates. On the other hand, the June ECB rate cut remains firmly in play as long as there are 'no surprises'.

# EM: Hard Currency EMBI spread moving laterally

### CHART: Hard Currency EMBI spread quite resilient



AUTHORS

### ALESSIA BERARDI

HEAD OF EMERGING MACRO STRATEGY – AMUNDI INVESTMENT INSTITUTE

Source: Amundi Investment Institute, Bloomberg. Data is as of 25 April 2024. GBI: JPMorgan Government Bond Index-Emerging Markets; EMBI: Emerging Markets Bond Index.

The spread between Hard Currency Emerging Markets bonds and US Treasuries has been quite resilient, moving laterally during the recent spike in US Treasury yields and EM Local yields.



**JEAN-BAPTISTE** 

STRATEGIST - AMUNDI

INVESTMENT INSTITUTE

AUTHORS

**BERTHON** SENIOR CROSS ASSET

### COMMODITIES

### Gold



The latest surge was primarily driven by hedging and momentum flows. With a delayed monetary pivot, a pause is likely. Yet, planets are aligning for the medium term. We target \$2,300/oz in 3M and \$2,500/oz in 12M.

# 

# Oil

Oil fundamentals are supportive given stable supply, resilient demand and geopolitical risk. Yet, the upside looks limited given ample spare capacity and prospects for higher non-OPEC supply. In the short term, we would hold position as a hedge and to capture the appealing roll yield.

# **Industrial Metals**



Copper is surging due to tight mining supply, as China starts hoarding stockpiles and as Russian metals are banned from trading on the LME and CME exchanges. We expect a consolidation in the short term, but see more upside in the long run as supply struggles to match demand.

Appealing Gold and Base Metal medium-term outlook. Oil to hedge inflation and geopolitics.

### CURRENCIES

# Euro

Monetary policy divergence between the Fed and the ECB remains a headwind for the EUR, which we expect to stay weak towards Q3. Yet, this mainly reflects a strong USD rather than a weak EUR, which has appreciated relative to most G10 currencies YTD, apart from the USD and GBP.

# Dollar

Higher-than-expected US inflation continues to push forward expectations of Fed rate cuts and to support the USD. The lack of challengers at this stage is notable, but a meaningful trend remains unlikely if the distribution of forward US rates does not skew toward rate hikes once again.

# **Sterling**

Sticky UK services inflation limits the ability of the BoE to cut in 2024 and in turn supports the currency given its high carry profile within G10. Yet, UK growth remains weak and the evidence of rising stagflation does not bode well for the currency. We keep expecting modest depreciation ahead.

# Yen

The BoJ failed to introduce any hawkish shifts to support the currency in April; the global backdrop is still far from what the JPY likes (i.e. slowing growth, falling yields and risk appetite) and we doubt FX intervention can translate into long-lasting JPY support with no help from G7. We expect a delayed JPY appreciation.

### AUTHORS

### FEDERICO CESARINI

HEAD OF DM FX -AMUNDI INVESTMENT INSTITUTE

Global and local conditions are still far from what the JPY likes.



# Cross Asset Investment Strategy



### AII\* CONTRIBUTORS

### **SERGIO BERTONCINI**

SENIOR FIXED INCOME STRATEGIST

### **POL CARULLA**

INVESTMENT INSIGHTS AND CLIENT DIVISION SPECIALIST

### **UJJWAL DHINGRA**

INVESTMENT INSIGHTS AND CLIENT DIVISION SPECIALIST

### **SILVIA DI SILVIO**

CROSS ASSET MACRO STRATEGIST

### **PATRYK DROZDIK**

SENIOR EM MACRO STRATEGIST

### **DELPHINE GEORGES**

SENIOR FIXED INCOME STRATEGIST

### **GIAUSA GABRIELE**

JUNIOR MACRO STRATEGIST

### **KARINE HERVÉ**

SENIOR EM MACRO STRATEGIST

### **SOSI VARTANESYAN**

SENIOR SOVEREIGN ANALYST

### DESIGN & DATA VISUALIZATION

### **CHIARA BENETTI**

DIGITAL ART DIRECTOR AND STRATEGY DESIGNER, All \*

### **VINCENT FLASSEUR**

GRAPHICS AND DATA VISUALIZATION MANAGER, AII\*

### CHIEF EDITORS

### **MONICA DEFEND**

HEAD OF AMUNDI INVESTMENT INSTITUTE

### **VINCENT MORTIER**

GROUP CIO

### **MATTEO GERMANO**

**DEPUTY GROUP CIO** 

### **EDITORS**

### **CLAUDIA BERTINO**

HEAD OF AMUNDI INVESTMENT INSIGHTS AND PUBLISHING, AII\*

### **LAURA FIOROT**

HEAD OF INVESTMENT INSIGHTS & CLIENT DIVISION, AII\*

### **DEPUTY EDITORS**

### FRANCESCA PANELLI

INVESTMENT INSIGHTS & CLIENT DIVISION SPECIALIST

### TRISTAN PERRIER

MACROECONOMIST AND INVESTMENT INSIGHTS SPECIALIST

### **GIANLUCA GALLARATE**

INVESTMENT INSIGHTS & PUBLISHING

\* Amundi Investment Institute

### IMPORTANT INFORMATION

This document is solely for informational purposes.

This document does not constitute an offer to sell, a solicitation of an offer to buy, or a recommendation of any security or any other product or service. Any securities, products, or services referenced may not be registered for sale with the relevant authority in your jurisdiction and may not be regulated or supervised by any governmental or similar authority in your jurisdiction.

Any information contained in this document may only be used for your internal use, may not be reproduced or redisseminated in any form and may not be used as a basis for or a component of any financial instruments or products or indices.

Furthermore, nothing in this document is intended to provide tax, legal, or investment advice.

Unless otherwise stated, all information contained in this document is from Amundi Asset Management SAS and is as of 3 May 2024. Diversification does not guarantee a profit or protect against a loss. This document is provided on an "as is" basis and the user of this information assumes the entire risk of any use made of this information. Historical data and analysis should not be taken as an indication or guarantee of any future performance analysis, forecast or prediction. The views expressed regarding market and economic trends are those of the author and not necessarily Amundi Asset Management SAS and are subject to change at any time based on market and other conditions, and there can be no assurance that countries, markets or sectors will perform as expected. These views should not be relied upon as investment advice, a security recommendation, or as an indication of trading for any Amundi product. Investment involves risks, including market, political, liquidity and currency risks.

Furthermore, in no event shall any person involved in the production of this document have any liability for any direct, indirect, special, incidental, punitive, consequential (including, without limitation, lost profits) or any other damages.

Date of first use: 6 May 2024.

Document issued by Amundi Asset Management, "société par actions simplifiée"- SAS with a capital of €1,143,615,555 - Portfolio manager regulated by the AMF under number GP04000036 – Head office: 90-93 boulevard Pasteur – 75015 Paris – France – 437 574 452 RCS Paris – <a href="https://www.amundi.com">www.amundi.com</a>

Photo credit: ©iStock/Getty Images Plus – Streetoncamara.






# **Amundi Investment Institute**

In an increasing complex and changing world, investors need to better understand their environment and the evolution of investment practices in order to define their asset allocation and help construct their portfolios.

This environment spans across economic, financial, geopolitical, societal and environmental dimensions. To help meet this need, Amundi has created the Amundi Institute. This independent research platform brings together Amundi's research, market strategy, investment themes and asset allocation advisory activities under one umbrella; the Amundi Institute. Its aim is to produce and disseminate research and **Thought Leadership** publications which anticipate and innovate for the benefit of investment teams and clients alike.





# Get the latest updates on:

Geopolitics

Economy and Markets

Portfolio Strategy

ESG Insights

Capital Market Assumptions

Cross Asset Research

Visit our Research Center



### Visit us on











